
Beginner Guide To Learn About The Ukulele: Reading Music, Chords, And Much More

The ukulele is a small, four-stringed instrument that is popular for its portability and ease of learning. It is a great choice for beginners who want to learn to play a musical instrument, and it can also be a lot of fun for more experienced musicians. This beginner's guide will teach you everything you need to know to get started playing the ukulele, from its history and construction to how to play chords and read music.



How To Play Ukulele: A Beginner's Guide to Learn About The Ukulele, Reading Music, Chords, & Much

More by Jason Randall

★ ★ ★ ★ ★ 4.4 out of 5 : English Language File size : 21209 KB Text-to-Speech : Enabled Screen Reader : Supported Enhanced typesetting: Enabled X-Ray : Enabled Word Wise : Enabled Print length : 60 pages



: Enabled

History of the ukulele

Lending

The ukulele was first developed in the 1880s in Hawaii, where it was quickly adopted by the local population. The instrument is thought to have evolved from the Portuguese machete, a small guitar-like instrument that

was brought to Hawaii by Portuguese immigrants in the 19th century. The ukulele quickly became a popular instrument for Hawaiian music, and it was soon introduced to the mainland United States and other parts of the world.

Construction of the ukulele

The ukulele is typically made of wood, with a body that is shaped like a figure eight. The neck of the ukulele is thin and narrow, and it is usually made of mahogany or rosewood. The strings of the ukulele are made of nylon or fluorocarbon, and they are tuned to the notes G, C, E, and A.

How to play the ukulele

Playing the ukulele is relatively easy to learn, and there are many resources available to help beginners get started. There are many online tutorials and lessons available, and there are also many books and DVDs that can teach you how to play the ukulele. You can also find ukulele classes at many music stores and community centers.


Chords

The first step to learning to play the ukulele is to learn how to play chords. Chords are combinations of notes that are played together, and they are the foundation of ukulele music. There are many different chords that you can learn to play, but some of the most common chords include the C chord, the G chord, the D chord, and the Am chord.

Reading music

Once you have learned how to play some chords, you can start to learn how to read music. Music is written using a system of symbols that represent the notes that are played. Learning to read music will allow you to play songs that you have never heard before, and it will also help you to improve your overall understanding of music.

The ukulele is a great instrument for beginners of all ages. It is easy to learn to play, and it can be a lot of fun. If you are interested in learning to play the ukulele, there are many resources available to help you get started.



How To Play Ukulele: A Beginner's Guide to Learn About The Ukulele, Reading Music, Chords, & Much

More by Jason Randall

Lending

★ ★ ★ ★ 4.4 out of 5 Language : English File size : 21209 KB Text-to-Speech : Enabled Screen Reader : Supported Enhanced typesetting: Enabled X-Ray : Enabled Word Wise : Enabled Print length : 60 pages




: Enabled



Your Essential Guide to the Best Cities in the US: A Comprehensive Multi-Language City Guide

Are you planning a trip to the United States and want to experience the vibrant culture and diverse cities it has to offer? Look no further than our...



"Born Again Bikers: View from the Pillion" - The Ultimate Motorcycle Memoir for Adrenaline Junkies and Soul Seekers Alike

A Journey of Self-Discovery and the Transformative Power of Embraceing Adventure, Freedom, and a Love of Two Wheels In her captivating...